

622B Series 28278897 Injector Control Valve Technical File

ADDATE ADDATE ADDATE ADDATE CONTENT ADDATE ADDATE

1. 282		, 00 <i>51</i> mj	ector Co	ntrol Valv	/e Techni	ical File						3
- 19 ¹⁰ 1	278897 In	jector Co	ntrol Valv	e's Intro	duction .			توريب	مەربىيىتىنىڭ			3
54 L	.1.28278	897 Injec	tor Contr	ol Valve's	s Basic In	formatio	n:	Store.	Store.	- St	- A	3
1	.2.28278	897 Injec	tor Contr	ol Valve's	s Matchir	ng Inform	nation					3
	3.28278	897 Injec	tor Contr	ol Valve's	s Specific	ations ar	nd Dimer	nsions				3
301	.4.28278	897 Injec	tor Contr	ol Valve's	s Quality	Control.		30.	30.	.350.	360.	3
1	.5.28278	897 Injec	tor Contr	ol Valve's	s Custom	ized Serv	/ice	تهيران	التوريب الم	توريد		3
\$ ^{0,00}	6.28278	897 Injec	tor Contr	ol Valve's	s Packing	g List		St. St.				6
1	.7.28278	897 Iniec	tor Contr	ol Valve's	s Warran	tv Instru	ctions					7
1000	.8.28278	897 Injec	tor Contr	ol Valve's	s Manufa	acturer		Marine San	. All			
2.282	78897 Inj	ector Cor	ntrol Valv	e Technic	al Suppo	ort	- 90	30	391	391	- 941 	8
2	,1.28278	897 Injec	tor Contr	ol Valve's	s Inspect	ion			متحوير			8
3 ^{8,000} 2	.2.28278	897 Injec	tor Contr	ol Valve's	s Installat	tion	States-					9
2	.3.28278	897 Injec	tor Contr	ol Valve's	s Technic	al Suppo	rt Obtair	ning Meth	nods			15
3.282	78897 Inj	ector Cor	ntrol Valv	e's Purch	ase and	Delivery						15
3	.1.28278	897 Injec	tor Contr	ol Valve's	s Purchas	se Payme	ent Terms	s	.90.	- 100 ·	- 1997 -	16
3	,2.28278	897 Injec	tor Contr	ol Valve's	s Main Sa	ales Marl	kets			5 	б	
58 ^{6,90} 3	.3.28278	897 Injec	tor Contr	ol Valve's	s Declara	tion Req	uiremen	ts	States .	St. St.	- 19 ⁹⁰ -	16
	.4.28278 .5.28278	897 Injec	tor Contr	ol Valve's	s Lead tir	ne	1	C	100			16
- P14	12.4	1998 B	COLUM									
	0.202/0	897 Injec	tor Contr	ol Valve's	- 20 March 199	1. The second	200 M	2011 C	24 L	22.1	2012	1000
3		-			s Logistic	s Time fo	or Destin	ation Out	of China	i's Areas	211	16
10. 10007	.7.28278	897 Injec	tor Contr	ol Valve's	s Logistic s Packing	s Time fo	or Destin	ation Out	of China	ı's Areas		16 16
4.282	.7.28278 78897 Inj	897 Injec ector Cor	tor Contr htrol Valv	ol Valve's e's Storag	s Logistic s Packing ge Standa	s Time fo ; ard	or Destina	ation Out	of China	ı's Areas	5. St. 1997	16 16 17
4.282	.7.28278 78897 Inj	897 Injec ector Cor	tor Contr htrol Valv	ol Valve's e's Storag	s Logistic s Packing ge Standa	s Time fo ; ard	or Destina	ation Out	of China	ı's Areas	5. St. 1997	16 16 17
4.282 5.Com	9.7.28278 78897 Inj 1pany Info 9.1. Compa	897 Injec ector Cor rmation any Introd	tor Contr htrol Valv 	ol Valve's e's Storag	s Logistic s Packing ge Standa	s Time fc	or Destina	ation Out	of China	ı's Areas		16 16 17
4.282 5.Com	7.28278 78897 Inj pany Info 1. Compa .2. Sales-r	897 Injec ector Cor rmation any Introd men's Cor	tor Contr htrol Valv luction htact Info	ol Valve's e's Storag	s Logistic s Packing ge Standa	s Time fc	or Destina	ation Out	of China	ı's Areas		16 16 17 18 18
4.282 5.Com	9.7.28278 78897 Inj 1pany Info 9.1. Compa	897 Injec ector Cor rmation any Introd men's Cor	tor Contr htrol Valv luction htact Info	ol Valve's e's Storag	s Logistic s Packing ge Standa	s Time fc	or Destina	ation Out	of China	ı's Areas		16 17 18 18 18
4.282 5.Com 5 6. Cop	7.28278 78897 Inj pany Info 1. Compa 1. Sales-r pyright Sta	897 Injec ector Cor rmation any Introd nen's Cor tement	tor Contr ntrol Valv luction ntact Info	ol Valve's e's Storag rmation	s Logistic s Packing ge Standa	s Time fc	or Destin	ation Out	of China	r's Areas		16 17 18 18 19 19
4.282 5.Com 5 6. Cop	7.28278 78897 Inj pany Info 1. Compa 1. Sales-r pyright Sta	897 Injec ector Cor rmation any Introd nen's Cor tement	tor Contr ntrol Valv luction ntact Info	ol Valve's e's Storag rmation	s Logistic s Packing ge Standa	s Time fc	or Destin	ation Out	of China	r's Areas		16 17 18 18 19 19
4.282 5.Com 5 6. Cop	7.28278 78897 Inj pany Info 1. Compa 5.2. Sales-r pyright Sta	897 Injec ector Cor rmation any Introd nen's Cor tement	tor Contr ntrol Valv luction ntact Info	ol Valve's e's Storag rmation.	s Logistic s Packing ge Standa	s Time fo	or Destination	ation Out	of China	r's Areas		16 17 18 18 19 19
4.282 5.Com 5 6. Cop	7.28278 78897 Inj pany Info 1. Compa 5.2. Sales-r pyright Sta	897 Injec ector Cor rmation any Introd nen's Cor tement	tor Contr ntrol Valv luction ntact Info	ol Valve's e's Storag rmation.	s Logistic s Packing ge Standa	s Time fo	or Destination	ation Out	of China	r's Areas		16 17 18 18 19 19
4.282 5.Com 5 6. Cop	7.28278 78897 Inj pany Info 1. Compa 5.2. Sales-r pyright Sta	897 Injec ector Cor rmation any Introd nen's Cor tement	tor Contr ntrol Valv luction ntact Info	ol Valve's e's Storag rmation.	s Logistic s Packing ge Standa	s Time fo	or Destination	ation Out	of China	r's Areas		16 17 18 18 19 19
4.282 5.Con 5.Cor 6.Cor	9,7.28278 78897 Inj npany Info 5.1. Compa 5.2. Sales-r pyright Sta	897 Injec ector Cor rmation any Introd nen's Cor tement	tor Contr ntrol Valv luction ntact Info	ol Valve's e's Storag	s Logistic s Packing ge Standa	s Time fo	or Destination	ation Out	of China	r's Areas		16 17 18 19 19
4.282 5.Con 5.Cor 6.Cor	9,7.28278 78897 Inj npany Info 5.1. Compa 5.2. Sales-r pyright Sta	897 Injec ector Cor rmation any Introd nen's Cor tement	tor Contr ntrol Valv luction ntact Info	ol Valve's e's Storag	s Logistic s Packing ge Standa	s Time fo	or Destination	ation Out	of China	r's Areas		16 17 18 19 19
4.282 5.Com 5.Cor 6. Cor 5.Cor	9,7.28278 78897 Inj npany Info 0.1. Compa 0.2. Sales-r oyright Sta	897 Injec ector Cor rmation any Introd nen's Cor tement	tor Contr ntrol Valv luction ntact Info	ol Valve's e's Storag	s Logistic s Packing ge Standa	s Time fo	or Destination	ation Out	of China and the second	r's Areas		16 17 18 19 19
4.282 5.Com 5.Cor 6. Cor 5.Cor	9,7.28278 78897 Inj npany Info 0.1. Compa 0.2. Sales-r oyright Sta	897 Injec ector Cor rmation any Introd nen's Cor tement	tor Contr ntrol Valv luction ntact Info	ol Valve's e's Storag	s Logistic s Packing ge Standa	s Time fo	or Destination	ation Out	of China and the second	r's Areas		16 17 18 19 19
4.282 5.Com 5.Cor 6. Cor 5.Cor	9,7.28278 78897 Inj npany Info 0.1. Compa 0.2. Sales-r oyright Sta	897 Injec ector Cor rmation any Introd nen's Cor tement	tor Contr ntrol Valv luction ntact Info	ol Valve's e's Storag	s Logistic s Packing ge Standa	s Time fo	or Destination	ation Out	of China and the second	r's Areas		16 17 18 19 19
4.282 5.Con 5.Cor 6.Cor	9,7.28278 78897 Inj npany Info 5.1. Compa 5.2. Sales-r pyright Sta	897 Injec ector Cor rmation any Introd nen's Cor tement	tor Contr ntrol Valv luction ntact Info	ol Valve's e's Storag	s Logistic s Packing ge Standa	s Time fo	or Destination	ation Out	of China Share Share Share	r's Areas		16 17 18 19 19

SHUMPTT Shenzhen Shumatt Technology Co., Ltd

622B Series 28278897 Injector Control Valve Technical File

1. 28278897 Injector Control Valve's Introduction

1.1.28278897 Injector Cont	rol Valve's Basic Information
Title	China Made New 28278897 Injector Control Valve
SKU1	G1N528278897DZ
SKU2	G1F20028278897

1.2.28278897 Injector Control Valve's Matching Information

(1) Injector Control Valve's Application to Car Model

Injector Part Number	Car Model	OE Number	OE Number	OE Number
STATUTE STATUTE STATUT	SHERNE' SHERE'	Stranger Stranger Sty	CALLER STATES	at and start at

(2) Injector Control Valve's Part Number Common Writing 28278897, 9308-622B, 9308Z622B

1.3.28278897 Injector Control Valve's Specifications and Dimensions

Injector Control Valve Size: 4cm*4 cm *3 cm

Injector Control Valve Box Size: 7 cm *5 cm *3 cm

Injector Control Valve Packing Size: 26 cm *10 cm.

Injector Control Valve Net Weight: 0.03kg

Injector Control Valve Gross Weight: 0.05kg

Injector Control Valve Quality: China Made Brand New Injector Control Valve MOQ: 4 Pieces

1.4.28278897 Injector Control Valve's Quality Control

(1) Injector Control Valve Testing

All injector control valve spare parts are tested for electrical characteristics, accuracy, high temperature, low temperature, withstand voltage, leakage, durability, and various working conditions.

(2) Injector Control Valve Inspection

The factory inspection of the injector control valve is undergone full inspection, random inspection, and batch inspection three inspections. Different brands of test benches are used to test the same fuel injector control valve for a total of no less than three times for factory inspection, and injector control valve installation and test environment are progressed in dust-free workshop.

(3) Injector Control Valve Installation

al star

-21-575

Email:ruby@shumatt.com

When assembling the valve body and valve core of the control valve, we strictly follow the standard technical indicators of the gap between the valve body and the valve core to assemble so that to ensure that each control valve meets the factory standard and use standard. SPLICE

1.5.28278897 Injector Control Valve's Customized Service

There There There There There There

(1) Injector Control Valve's Customized Service: Meet the customized needs of OEM manufacturers for control valve core, control valve body, part number lettering, QR code engraving, control valve box, VCI anti-rust bag and label customized etc,. -332

Mob/WhatsApp: +86 13410541523

Tel: +8675523215133 Website : www.shumatt.com

Shenzhen Shumatt Technology Co., Ltd SHUMATT SHUMATT Custom Valve Core (white color with two grooves) Custom Valve Core (white color without coating) SHUMATT SHUMATT Custom Valve Core (black color with coating) Custom Valve Body (single groove) SHUMATT SHUMATT ⁵Custom Valve Body Part Number Engraving "Custom Valve Body (three grooves) SPERSON SPARA SALUTION SPARAT SPARSO SPERMENT STUTTER 51^{4,555} $- \otimes^{(0)}$ STRUCTURE STR

Mob/WhatsApp: +86 13410541523 Email : <u>ruby@shumatt.com</u> © 2022 Shenzhen Shumatt Technology Co., Ltd

. and

Tel: +8675523215133 Website : www.shumatt.com

4 / 19

and a state of the state of the

HUMATT



The purchase of injector control valves are not less than 100 pieces.

The purchase of injector control valves engraving contents are not less than 100 pieces.

Customized products involve the need of specify logo, the OEM manufacturer needs to provide trademark authorization and the sample of logo image file.

• Once the customized injector control valve is sold, it cannot be returned or exchanged if there is no quality problems.

Mob/WhatsApp: +86 13410541523 Email : <u>ruby@shumatt.com</u> © 2022 Shenzhen Shumatt Technology Co., Ltd and the

Minors are forbidden to use control valve, control valve fixture, control valve box and VCI anti-rust bag to avoid personal injury.

Control valve fixture, control valve box are recyclable accessories that can be reused.

Mob/WhatsApp: +86 13410541523 Email : <u>ruby@shumatt.com</u> © 2022 Shenzhen Shumatt Technology Co., Ltd Tel: +8675523215133 Website : www.shumatt.com

SHUMFITT Shenzhen Shumatt Technology Co., Ltd

VCI anti-rust bag is non-degradable materials, please dispose of them properly

after using

1.7.28278897 Injector Control Valve's Warranty Instructions

(1) Injector Control Valve Warranty Conditions and Instructions It is necessary to provide pictures, videos of injector control valve or test reports of injector control valve inspection equipment as evidence to feed back to the salesman.

Injector control valve abnormal conditions are properly explained such as: 1.Black smoke, 2. Engine shake, 3. Difficulty starting the engine, 4. Engine noise, 5. oil leakage etc.

Above problems also may cause by the incorrect installation of injector, if the problems are confirm to be product's problems after tested by Shumatt, it is within the warranty coverage.

(2) Injector Control Valve Warranty Coverage

After customers receive the 28278897 injector control valve within 15 days , if there is a performance failure and the product has no appearance damage, customer can choose to replace it or repair it;

If the 28278897 injector control valve has performance problems during the warranty period (3 months), and it is confirmed to be product's problems after being tested, you can contact our salesmen to replace the same model or a reworked product with the same performance for free;

If the injector control valve has obvious scratches, it can only be repaired and it will be returned as it is if the product is confirmed to be fault-free.

Tips: For products not within warranty period, our company can provide paid maintenance services. For products after paid repaired, the same performance problem will have a free warranty period within 3 months from the date of repairing.

(3) Injector Control Valve Out of Warranty Coverage

The injector control valve is artificially damaged due to assembly errors during the process of assembling. The warranty period has expired.

Injector injector control valve failure caused by high temperature, high pressure, humidity, rain and snow, saline-alkali land, earthquake, and used in abnormal environment.

Injector injector control valve damage caused by man-made reasons (throwing, strong magnetic field magnetization, set fire).

Injector injector control valve failure or injector damage caused by non-injector injector control valve's design, technology, manufacturing, quality and other issues.

Injector injector control valve failure due to system pressure exceeding system approved pressure.

Injector injector control valve failure caused by impurities (water, lead, aluminum powder, iron powder, sulfide) in the system fuel exceeding the standard requirements.

Injector injector control valve failure caused by not installing according to the tightening torque specified in injector maintenance manual (the tightening torque is too large or too small).

Injector injector control valve failure caused by not following the installation angle specified in injector maintenance manual.

Injector injector control valve failure caused by not following the cleaning requirements specified in injector maintenance manual.

Injector injector control valve failure caused by failure to replace consumable parts as specified in injector maintenance manual.

1.8.28278897 Injector Control Valve's Manufacturer

 $e^{-2i\hbar^{2}}$

Injector Control Valve's Manufacturer: Shenzhen Shumatt Technology Co., Ltd SPANNE SHARATT SPRETERTY

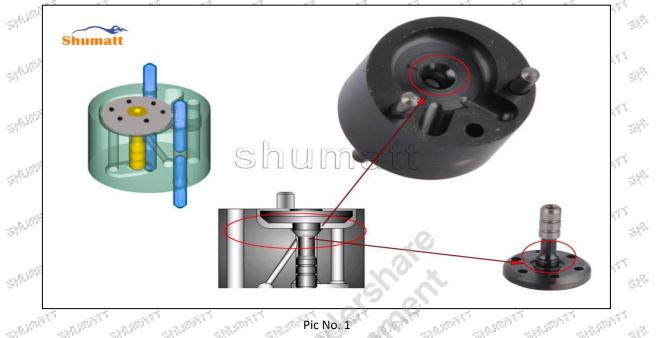
2.28278897 Injector Control Valve Technical Support

SPERME

2.1.28278897 Injector Control Valve's Inspection

SPUDATI

311305 st^{op} (1) Check and see if there is fray on the sealing surface of control valve and the control valve core.



- (2) Check whether the armature stroke (CRT220) of the control valve is within the range of 30~70µm. The lift of the armature will affect the fuel injection quantity at each point. The greater the armature lift,
- $S^{0,0}$ the greater the fuel injection volume, if the armature stroke is out of range, please replace control valve in time.

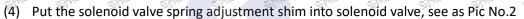


Mob/WhatsApp: +86 13410541523 Email:ruby@shumatt.com © 2022 Shenzhen Shumatt Technology Co., Ltd

2.2.28278897 Injector Control Valve's Installation

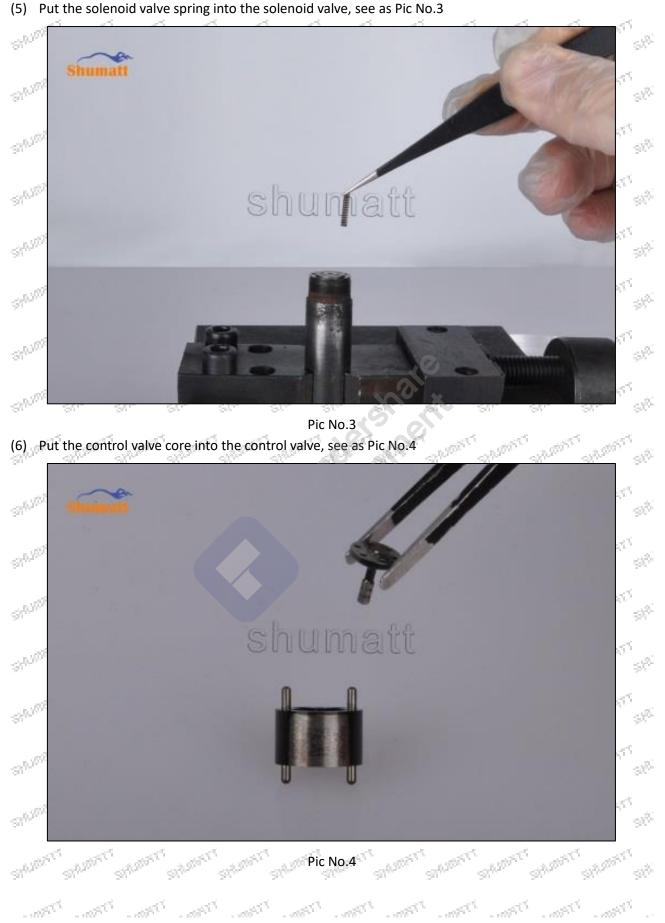
- (1) Before install the orifice plate, clean it in an ultrasonic cleaning machine for 3-5 minutes so that to make the dirt, anti-rust oil oxide, paraffin base, naphthenic base, intermediate base, salt, lead naphthenate, zinc naphthenate, sodium petroleum sulfonate, barium petroleum sulfonate, calcium petroleum 38^{1,251} -21-⁵⁷² sulfonate, tallow diamine trioleate and rosin amine shedding fall off. $\mathcal{A}^{(0)}$
- Use compressed air to clean up the cleaning fluid attached to the surface of the cleaned orifice plate to (2) State -1995 C meet the use standard. 98⁹⁹ $\mathbb{S}^{\mathbb{N}}$
- (3) Place the injector solenoid valve into the injector house, see as Pic No.1







Mob/WhatsApp: +86 13410541523 Email:ruby@shumatt.com © 2022 Shenzhen Shumatt Technology Co., Ltd



Tel: +8675523215133 Website : www.shumatt.com



Shenzhen Shumatt Technology Co., Ltd SHUMATT (7) Use the injector stroke measuring tool (CRT220) to measure whether the gap between the control valve and the armature is in the range of 30~70µm, see as Pic No.5 178056 ALT BEER ARRES 19.20577 $\otimes^{(0)}$ Stol Shumatt $\otimes^{[0]}$ 67 sah^{ja} $\otimes^{(0)}$ 58^{8,58} $\otimes \tilde{\mathcal{C}}^{(i)}$ SALIN SAL st^{ade} 8⁴⁰⁶⁶ $\varphi_{i}^{(0)}$ st^{yte} $\otimes^{(0)}$ STARST WING C SPLEED SPREAT 15000 Pic No.5 Pic No.5 (8) Install the control valve in the injector house, see as Pic No.6 SPERIOT $\otimes^{(0)}$ sahijî $\phi^{(i)}$ $S^{(n)^{(i)}}$ $\varphi_{i}^{(2)}$ sh^{yî} ϕ^{0} st^{all} shuma States $\otimes^{\mathbb{R}^{l}}$ -31^{9,00} $\otimes^{[0]}$ sah^{ga} $\otimes^{(i)}$

Mob/WhatsApp: +86 13410541523 Email : <u>ruby@shumatt.com</u> © 2022 Shenzhen Shumatt Technology Co., Ltd Tel: +8675523215133 Website : www.shumatt.com

SHUMFITT Shenzhen Shumatt Technology Co., Ltd

(9) Install the injector nozzle spacer on the control valve, see as Pic No.7



Mob/WhatsApp: +86 13410541523 Email : <u>ruby@shumatt.com</u> © 2022 Shenzhen Shumatt Technology Co., Ltd Tel: +8675523215133 Website : www.shumatt.com



(11) Put the nozzle needle valve into the nozzle, see as Pic No.9



Mob/WhatsApp: +86 13410541523 Email : <u>ruby@shumatt.com</u> © 2022 Shenzhen Shumatt Technology Co., Ltd Tel: +8675523215133 Website : www.shumatt.com





 $S^{0,j^{(j)}}$ $\mathcal{G}^{(0)}$ $S^{\mathbb{R}^{2^{\mathbb{N}}}}$ Shumatt $\varphi \hat{V}^{h}$ st^{adi} $\phi^{(0)}$ st^{hije} st^{all} $\otimes^{\mathbb{N}^{1}}$ 3^{6,06} $\otimes l^{(0)}$ $\mathcal{O}_{\mathcal{O}}$ sa^{h.JA} $\otimes^{(i)}$ sa^{hjik} . mart Pic No.12 THE THE STREET THE THE THE THE THE

Mob/WhatsApp: +86 13410541523 Email : <u>ruby@shumatt.com</u> © 2022 Shenzhen Shumatt Technology Co., Ltd Tel: +8675523215133 Website : www.shumatt.com



(15) Insulation test. Test whether the injector is insulated from the shell, use (500v, 10M or higher voltage) for testing, see as Pic No.13 A.87877 AUDIT -28-57



(a) LEAK TEST

Test Result

 $\mathcal{O}_{\mathcal{O}}$ 1.The oil return is not sealed: Leakage between control valve and armature.

May Lead To:

1.Leaky oil return may lead to large oil return volume, the nozzle oil leakage and can not build up pressure, which cause to injector failure working.

Solution:

Check the control valve's sealing condition or change control valve.

2.3.28278897 Injector Control Valve's Technical Support Obtaining Methods

(1) Injector Control Valve Technical File, visit <u>http://shumatt.com</u>to get the technical file.

(2) Injector Control Valve Technical Videos

Facebook: Visit https://www.facebook.com/hison.li to get the technical videos, constantly follow can get more information.

est a

YouTube: Visit https://www.youtube.com/channel/UCByvYBx7VjV mAfxh Hu-aw to get the technical videos, constantly follow can get more information.

Shumatt: Visit http://shumatt.com to get the technical videos.

(3) Injector Control Valve Information Query Software

TruckBook Parts EPC APP, Android/Apple App Store download and install, visit http://shumatt.com to get -30^{.20} AND STR the download and installation tutorial

(4) Search injector control valve test data through TruckBook Parts EPC APP.

3.28278897 Injector Control Valve's Purchase and Delivery

Mob/WhatsApp: +86 13410541523 Email:ruby@shumatt.com © 2022 Shenzhen Shumatt Technology Co., Ltd · martin

SHUMATT Shenzhen Shumatt Technology Co., Ltd

3.1.28278897 Injector Control Valve's Purchase Payment Terms

Please contact our salesmen for specific payment information. Payment Terms: T/T, PayPal, Alipay, WeChat

3.2.28278897 Injector Control Valve's Main Sales Markets

Injector control valve main sales markets: Asia, Europe, North America, South America, Africa etc.

3.3.28278897 Injector Control Valve's Declaration Requirements

all C Shumatt can assist customers to provide the following documents for import customs clearance: contract, invoice, packing list, bill of lading, insurance policy, certificate of origin, etc.

all and the second

100

3.4.28278897 Injector Control Valve's Shipping Ways

Destination in China areas: SF Express, Debon Express, the corresponding logistics company can be provided Disio-45055 a martin according to customer requirements in special cases.

Destinations out of China's areas: DHL, UPS, FedEx, TNT air, ocean or other shipping methods required by SPARATT SHUTTERTY SALANT SPR. TOPPET

3.5.28278897 Injector Control Valve's Lead time Lead time: Send out within 3 - 7 working days after receiving payment (Except for special products and Series Contraction -Stato -Sth Star 3.⁹⁰ special cases). A.S.

3.6.28278897 Injector Control Valve's Logistics Time for Destination Out of China's Areas

DHL Logistics Time :

Country or Region of Departure	Hong Kong, China	Other Countries or Regions of Asia	Australia and New Zealand	Europe	America	Other Countries
China's Mainland	7 Days	7 Days	8 Days	8 Days	8-12 Days	7-10 Days

UPS Logistics Time: Country or Region of Departure: China's Mainland

Country of Destination	Estimated Arrival Time	Country of Destination	Estimated Arrival Time	Country of Destination	Estimated Arrival Time
Japan	3 Days	UK	5-7 Days	Egypt	5-7 Days
Turkey	5-7 Days	Singapore	3 Days	Switzerland	5-7 Days
Bahrain	5-7 Days	Latvia	7-10 Days	New Zealand	7-10 Days
Sri Lanka	5-7 Days	Thailand	3 Days	Austria	5-7 Days
Romania	5-7 Days	Vietnam	3-5 Days	Estonia esto	5-7 Days
Malaysia	3-5 Days	Israel	5-7 Days	Mexico	7-10 Days
France	5-7 Days	America	5-7 Days	United Arab Emirates	5-7 Days
Italy	5-7 Days	Netherlands	5-7 Days	Bengal	7-10 Days
Lebanon	5-7 Days	Philippine	3-5 Days	Greece	7-10 Days
South Korea	3 Days	Spains Spains	5-7 Days	Store Myanmar	5-7 Days
Canada	5-7 Days	Germany	5-7 Days	Saudi Arabia	7-10 Days
Portugal	5-7 Days	Australia	5-7 Days	South Africa	7-10 Days
Denmark	5-7 Days	Belgium	5-7 Days	Ukraine	7-10 Days
India	7-10 Days	Qatar	7-10 Days	Poland	5-7 Days
Indonesia	3-5 Days	Morocco	7-10 Days	Pakistan	7-10 Days
Kuwait	7-10 Days	the the the	and and	1 d d.	de d

The logistics time is for reference only, subjects are according to the actual arrival.

3.7.28278897 Injector Control Valve's Packing

Mob/WhatsApp: +86 13410541523 Email:ruby@shumatt.com © 2022 Shenzhen Shumatt Technology Co., Ltd

Domestic express packaging: Usually wrapped with waterproof scotch tape, such as picture No.1. **International express packaging:** Wrapped with waterproof yellow tape After wrapping the black protective film, such as picture No. 2.

Pallet Shipping: Use fumigation free and recycling trays that meet export requirements, and use white wrapping protective film to wrap and bind with cable ties for the outside, such as picture No. 4, Also, the products can be packaged according to customers' requirements.

- The packing tray is made of plastic and can be recycled.
- A Transparent tape, yellow tape, black wrapping protective film, white wrapping protective film are non-degradable materials, please dispose of them properly.
- Minors are prohibited from using transparent tape, yellow tape, black wrapping protective film, and white wrapping protective film to avoid personal injury.



Pallet Shipping: Use pallet that meet export requirements, and use white wrapping protective film to wrap and bind with cable ties

4.28278897 Injector Control Valve's Storage Standard

Mob/WhatsApp: +86 13410541523 Email : <u>ruby@shumatt.com</u> © 2022 Shenzhen Shumatt Technology Co., Ltd

(1) Choose a suitable storage place

The warehouse and cargo yard where injector control valve is stored should be kept clean and dry, and away from the factory buildings that generate harmful gases and dust; do not mix with acid, alkali, salt and other substances; the storage place should have a good drainage system; the cargo yard should be flattened with gravel or furnace ash etc. to enhance the water permeability of the surface layer to keep the reservoir area dry.

(2) Strict requirements of warehousing

Strict inspections should be carried out when injector control valves are put into storage, the surface cleaning work should be done well to remove water traces, oil stains, ash and other dirt, remove the rust and do anti-rust treatment in time. The packed injector control valves must be protected from being damaged.

all the

(3) Keep the warehouse dry and preventing moisture

The relative humidity is usually below 70% for injector control valves placed in the room, and the corrosion of injector control valves is significantly reduced.

Injector control valves must be stored in the warehouse, and they are forbidden to store in the same warehouse with commodities with high water content.

(4) Stack Properly

- After the injector control value is exposed in rain, the corrosion rate will increase significantly. The purpose of sealing is to isolate the injector control value from rainwater and humid air, so the warehouse window should be checked in time to avoid rainwater entering the warehouse
- If injector control valve package is damaged, it should be repaired or replaced; when the package is damp, the packaging material should be dried; if the original anti-corrosion and oil applied at the factory is found to be damaged or dried up, it should be cleaned and re-applied oil in time.
 - **A** It is forbidden to leave the injector control valve exposed in the air for a long time.
 - A It is forbidden to store acid, alkali, salt and other substances together with the injector control valve.
- The unpacked injector control valve must be rust-proof during secondary storage.



5.Company Information

Chinese Name: 深圳市舒马特科技有限公司

Mob/WhatsApp: +86 13410541523 Email : <u>ruby@shumatt.com</u> © 2022 Shenzhen Shumatt Technology Co., Ltd

English Name: Shenzhen Shumatt Technology Co., Ltd.

Mob Phone/WeChat: +86-13410541523

HK Telephone: +852-67653519

Telephone: +86-755-23215133

Email: ruby@shumatt.com

Website: www.shumatt.net

Shenzhen Office: 11-12, Floor 14, Building 13, Qinchengda Building, Exit A, Honglang North Subway Station, Bao'an District, Shenzhen, China's Mainland

Shenzhen Office: Room 428-430, Building B, Huafeng Zhigu Technology Industrial Park, Exit B, Fuyong Metro Station, Bao'an District, Shenzhen, China's Mainland SHUDDE

Hong Kong Office: Jianfa Street Industrial Zone, Tuen Mun, New Territories, Hong Kong, China After-sales Service Address: Please contact our salesmen to obtain and provide the corresponding product maintenance reasons (Reference: 1.7. 28278897 Injector Control Valve's Warranty Instructions.)

	5.2. Sal	es-men's	Contact	Informa	ation
--	----------	----------	---------	---------	-------

No.	Name	WeChat/ WhatsApp	Email	Facebook	YouTube
1	Ruby	+86-13410541523	ruby@shumatt.com	Hison Li	Hison Li
2	lvy	+86-18025309821	sales@shumatt.com	Ivy Shumatt	Shumatt IVY
$33^{(j)}$	Rebecca	+86-18025349821	sales01@shumatt.com	Rebecca SHUMATT	SHUMATT Rebecca
4	Janny	+86-18028749821	sales02@shumatt.com	Janny shumatt	Janny Shumatt
5	Sam	+86-13316859821	Sales8@shumatt.com	Shumatt Sam	Sam Shumatt
6	Natalie	+86- 18938945856	sales15@shumatt.com	Shumatt Natalie	Lin Natalie
7	Ada ¹²⁰¹	+86-1342286353	sales5@shumatt.com	Shumatt Ada	Ada Shumatt
8	Hison Li	+86-18318811871	web@shumatt.com	Hison Li	Hison Li
9	Mecca	+86-18938948618	sales11@shumatt.com	Shumatt Mecca	Shumatt Mecca
10	Street St	+86 18319033618	sales3@shumatt.com	34.50 - 34.200	1990 - 1990 - 1990 - 1990 - 1990 - 1990 - 1990 - 1990 - 1990 - 1990 - 1990 - 1990 - 1990 - 1990 - 1990 - 1990 -
11	Wayne (Joaquín en español)	+86-13316959821	wayne@shumatt.com	shumattwayne	Wayne Shumatt
12,05	Sylvia	+86 18312499884	sales6@shumatt.com	all all	and the second
30.0		/isit http://www.shumatt.com to	obtain the latest information of sale	smen	201 201

PS: Shumatt's sales-men's emails are all end with @shumatt.com

6. Copyright Statement

The copyright of any contents (including but not limited to parameters, data, text, charts, images, sound, videos, etc.) provided in "622B Series 28278897 Injector Control Valve Technical File" belong to Shenzhen Shumatt Technology Co., Ltd. Without the prior written permission of Shenzhen Shumatt Technology Co., Ltd., you are not allowed to modify any contents in "622B Series 28278897 Injector Control Valve Technical File" in any way. At the same time, any conditions to spread, re-post, display the contents of "622B Series 28278897 Injector Control Valve Technical File" should indicate that the cited article is from Shenzhen Shumatt Technology Co., Ltd., Any actions failure to follow above conditions to use "622B Series 28278897 Injector Control Valve Technical File" will violate the "Copyright Law of the People's Republic of China" and other laws and regulations and the provisions of relevant international conventions.

. Aller